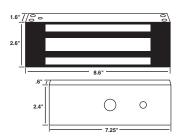
ELITE'S HEAVY DUTY OUTDOOR MAGNETIC LOCKS

The EMLO series outdoor magnetic locks are for use on vehicular or pedestrian gates. These heavy duty locks have up to 1300 lbs. of holding force and are manufactured from high quality material for years of dependable operation.



MODEL #EMLO 1300S

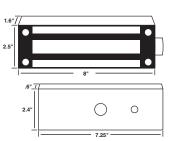
- Constructed With Heavy-duty, Stainless Steel, Sheet Metal
- Designed For Outdoor Surface Mounting
- · Rain Proof
- Easy To Install
- 12v-24v Dc
- Holding Force: 1300 Lbs.
- Shipping Weight: 10.5 Lbs.





MODEL #EMLO 1300F

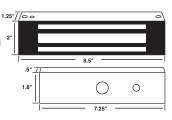
- Constructed With Heavy-Duty, Stainless Steel, Sheet Metal
- Designed For Outdoor Face Mounting
- Rain Proof
- Easy To Install
- 12V-24V Dc
- Holding Force: 1300 Lbs.
- Shipping Weight: 10 Lbs.





MODEL #EMLO 800S

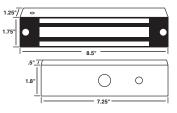
- Constructed With Heavy-duty, Stainless Steel, Sheet Metal
- Designed For Outdoor Surface Mounting
- · Rain Proof
- Easy To Install
- 12v-24v Dc
- Holding Force: 800 Lbs.
- Shipping Weight: 5.75 Lbs.





MODEL #EMLO 800F

- Constructed With Heavy-duty, Stainless Steel, Sheet Metal
- . Designed For Outdoor Face Mounting
- Rain Proof
- Easy To Install
- 12v-24v Dc
- Holding Force: 800 Lbs.
- Shipping Weight: 5.75 Lbs.



ONE YEAR WARRANTY

Elite Access Systems, Inc., warrants the Magnetic Locks to be free of defects in workmanship and function for a period of 1 year from the date of purchase.



Design and specifications subject to change without notice.